
4200 1/4 DIN Controller With RaPID®

- RaPID®: Response Assisted PID (Fuzzy Logic) minimizes overshoot and improves control.
- Two Auto-tune Algorithms: Pre-tune plus Self-tune
- Plug and Play Technology allows field upgrades.
- Dedicated configuration port allows configuration directly from PC for fast and repeatable configurations.
- Password protection limiting operator access and providing process security.
- Optional Remote Setpoint.





The 4200 is a 1/4 DIN controller which incorporates our advanced tuning algorithms, pre-tune, self-tune plus RaPID, to dramatically reduce overshoot and improve time to control on start-up, setpoint changes, and load disturbances. Rapid is easily turned on from the front panel.

RaPID stands for *Response assisted PID*, and is a unique fuzzy logic based algorithm which enhances the traditional PID function set manually or by auto-tuned algorithms. RaPID re-blends the PID control on-line and instead of learning from an event and reacting after it has happened, RaPID reacts as an event occurs, thereby improving the quality of control and speed of response.

Our *Plug and Play* Technology allows you to choose from 5 input/output boards, and a RS-485 communications board, to be assembled precisely to your application requirements. Since each option is self contained on its own plug-in board, it makes field upgrading simple and cost-effective. A remote setpoint option is also available on this control.

The controller is also easy to setup, with an innovative configuration port for off line programming directly from a PC or through a simplified operator's front panel. Access can also be limited by either a security code or by setpoint options.



4200 Brief Specs and RaPID® Performance:

Brief Specs:

Inputs: Thermocouple: J, K, R, S, T, B, L, N

RTD: Pt 100 3 Wire DC Linear: mA, mV, or V

Dual Setpoint: Voltage free contact or TTL compatible

Output: Control and Alarm Outputs: Relay- SPDT 2A at 240V AC > 5 X 10⁵ operations

Control Outputs: SSR >4.0V DC into 1 K ohm minimum

Triac- 1amp @ 40°C, Derate to 1/2amp @ 80°C

Communications: RS-485 2 wire

Control and: Tuning: RaPID®, PID, PID/ON-Off 2, On-Off,

Features Pre-Tune and Self Tune

Proportional Band: 0.5% to 999.9% of input span and ON-OFF Auto Reset: 1 second to 99 minutes 59 seconds and OFF

Manual Reset (Bias): 0 to 100%

Rate: 0 to 99 minutes 59 seconds

Operating and: Accuracy: ±0.25% of input span ±1 LSD

Environmental Ambient Temperature: 0°C to 55°C (Operating)

-20°C to 80°C (Storage)

Supply Voltage: 90 to 264V AC 50/60Hz (Optional 20-50V AC 50/60Hz, 22-65V DC)

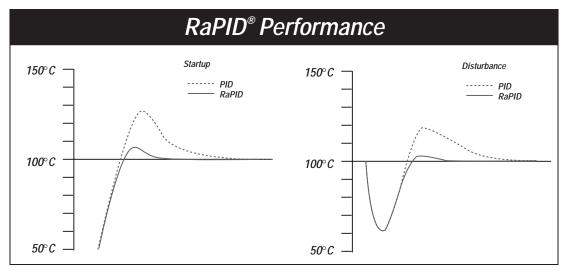
Power Consumption: 4W Maximum

EMI Immunity: Meets with BS EN 50082-2 (1995) EMI Emmissions: Meets with BS EN 50081-2 (1994)

Dimensions and: Panel Cut-Out: 1/4 DIN - 92mm X 92mm

Panel Cut Out Unit Dimensions: 96mm High X 96mm Wide X 100mm Deep

RaPID® Performance:



Results achieved against competitor PID and fuzzy logic controllers on a simulated load with two first order time constants of 80 and 30 seconds each, and a dead time of seven seconds.

4200 Order Matrix:

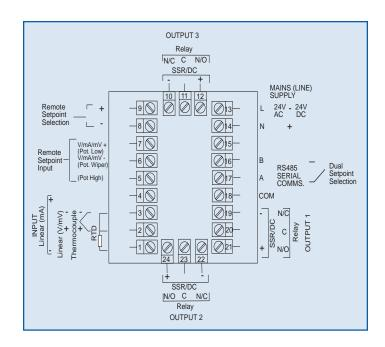
Order Code	N 4 2 0 1 -	Z			
Mandal					」 └───
Model					
Standard Configuration					
Input Type —					
1 - 3 Wire RTD or DC mV					
2 - Thermocouple					
3 - DC mA					
4 - DC Voltage					
Output 1					
1 - Relay					
2 - DC for SSR					
3 - DC 0-10V					
4 - DC 0-20mA					
5 - DC 0-5V					
7 - DC 4-20mA					
8 - Traic (Consult Factory)					
Output 2 (Alarm 2 or Control Output 2) —					
0 - Not fitted					
1 - Relay					
2 - DC for SSR					
3 - DC 0-10V					
4 - DC 0-20mA					
5 - DC 0-5V					
7 - DC 4-20mA					
8 - Traic					
Output 3 (Alarm 1 or Recorder O/P)					
0 - Not fitted					
1 - Relay					
2 - DC for SSR					
3 - DC 0-10V					
4 - DC 0-20mA					
5 - DC 0-5V					
7 - DC 4-20mA					
8 - Traic					
Options —					
10 - RS-485 Serial Communication					
02 - 24VAC/DC Power Supply					
30 - Dual Setpoint Switching					
12 - RS-485 Serial Communication a					
32 - Dual Setpoint Switching and 24	v ac/DC Power Suppl	У			
Second Analog Input Type Option (R)*					
R1 - Remote Setpoint Linear DC mV					
R3 - Remote Setpoint Linear DC mA		*Note Second Analog		specified at tir	ne of purchase;
R4 - Remote Setnoint Linear DC V		cannot be added at	a iater time.		

R8 - Dual Setpoint Switching

R9 - Potentiometer

4200 Wiring Diagram and Notes:

Wiring Diagram:



Notes:			

